With Ollama Al Maybe all you need is prompts to do research, and those can be sent by Winlink Email when you are cruising. AMSAT has their own satellites -FREE. Show me how to do it.

C Sources

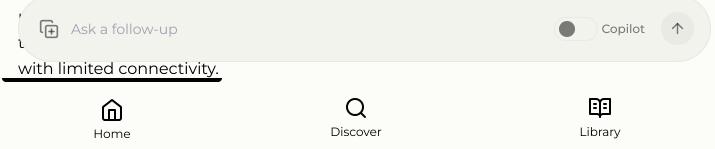
Run Automated AI Web Researcher Ollama Locall Creating a Personal AI-Chat Assistant Using Olla		
odeshift • 1	Medium • 2	
Running Al Locally Using Ollama on Ubuntu Linux	😫 🚯 🛟	
itsfoss3	View 12 more	

Θ Answer

Okay, so I'm trying to figure out how to use Ollama AI with Winlink via an IridiumGO satellite phone for research while cruising. Hmm, let me break this down step by step.

First, I know that Ollama is a tool for running AI models locally. That means it's installed on my computer or device and doesn't rely on the internet, which could be useful when I'm out at sea where internet access might be limited or unreliable. Winlink, on the other hand, is a system that uses amateur radio satellites to send emails. AMSAT has their own satellites, which are free to use for ham radio operators.

So, the user wants to send prompts via Winlink Email using an IridiumGO satellite



access for inference. There are guides available for installing and running Ollama on different operating systems like Ubuntu Linux and Windows 12. Also, there's a mention of creating a personal AI-chat assistant using Ollama 3.

Winlink via IridiumGO: Winlink is an email system that uses amateur radio satellites. The Iridium satellite phone provides connectivity, which can be used to send emails through the Winlink system. AMSAT's satellites are free for use by ham radio operators, so this could be a cost-effective way to communicate when away from traditional internet.

Now, how do these two integrate? The user wants to send prompts via email using Winlink and IridiumGO, then have Ollama process those prompts locally to perform research. So the workflow would involve:

- 1. Composing a prompt on my device.
- 2. Sending it via email through Winlink and IridiumGO.
- 3. Receiving the prompt on another device where Ollama is running.
- 4. Ollama processes the prompt, performs research (maybe using local resources or web scraping), and sends back the result.

But wait, how does the prompt get from the satellite to the device with Ollama? I'm assuming that both devices are equipped with the necessary software to handle Winlink emails. So, perhaps the setup involves two-way communication where prompts can be sent and received via email, triggering Ollama to act on them.

I should consider the technical requirements for each component:

• **Ollama Installation**: Need to install Ollama on a device that's capable of running it (like a Raspberry Pi or a laptop). Also, ensure that any necessary dependencies

Copilot

involve setting up email accounts and ensuring that the phone can connect to



Q Discover



Ø

as prompts, processes them with AI, and sends back the response via email.

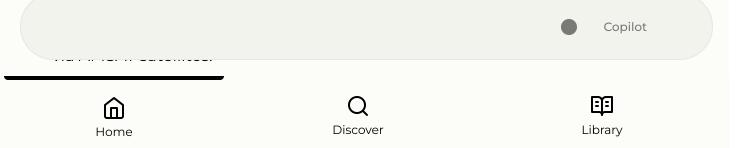
Potential challenges:

- Latency: Since satellite communication can have delays, real-time processing might be tricky. But since Ollama runs locally, once the prompt is received, processing should be quick.
- 2. **Battery Life**: Running both Ollama and Winlink on a mobile device could drain battery life quickly, especially in remote areas where charging might not be easy.
- 3. **Signal Availability**: Depending on the cruising location, satellite signals might be weak or unavailable, which would interrupt communication.
- 4. **Security**: Sending prompts via email could expose sensitive information if intercepted. Using encryption for emails would mitigate this risk 12.
- 5. **Resource Constraints**: If using a low-power device like a Raspberry Pi, ensuring that Ollama runs efficiently without consuming too many resources is important.

To address these challenges:

- Use encrypted communication channels for Winlink to secure the prompts.
- Optimize Ollama's setup on a low-power device to handle tasks efficiently.
- Schedule prompt processing during times when satellite connectivity is more reliable.
- Test the integration thoroughly in different environments to ensure robustness.

In terms of step-by-step instructions, I would outline:



[l]

4. Test the end-to-end process by sending a prompt, receiving it by Ollama, and getting the processed response back via email.

I should also consider any additional tools or services needed, like Open WebUI mentioned in one of the context links 12, which might help in managing the AI interface more effectively.

Overall, this setup could be incredibly useful for someone who needs to perform research while in remote areas, leveraging local AI processing and satellite-based communication. However, it requires careful configuration and testing to ensure everything works smoothly.

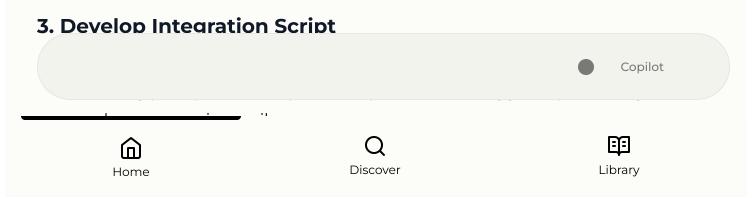
To integrate Ollama AI with Winlink via an IridiumGO satellite phone for research while cruising, follow these organized steps:

1. Set Up Winlink on IridiumGO Satellite Phone

- **Configuration**: Install and configure Winlink on your IridiumGO satellite phone to enable email communication via AMSAT satellites.
- **Email Accounts**: Set up email accounts within Winlink for sending and receiving messages.

2. Install Ollama AI on a Device

- **Device Selection**: Choose a device (e.g., Raspberry Pi, laptop) capable of running Ollama. Ensure it meets the system requirements.
- Installation: Follow guides to install Ollama on your selected device 1 2.
 Consider using Open WebUI for managing the Al interface 12.



[l]

4. Test the End-to-End Process

- **Workflow Testing**: Send a prompt via Winlink, test if Ollama receives it, processes it locally, and returns the response via email.
- **Environment Testing**: Conduct tests in various environments to ensure reliability across different locations and conditions.

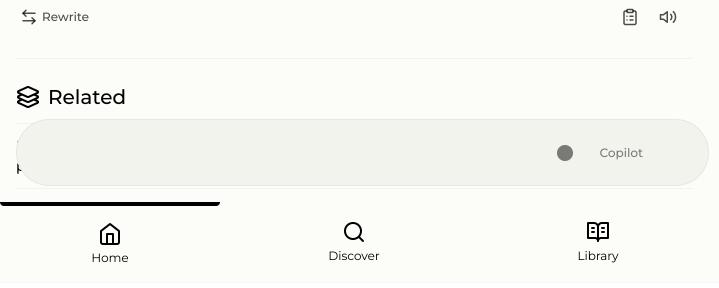
5. Address Potential Challenges

- **Latency Management**: Schedule processing during periods of better satellite connectivity.
- Battery Optimization: Optimize Ollama's resource usage on low-power devices.
- Signal Availability: Monitor signal strength and plan tasks accordingly.

6. Final Setup and Usage

- **Deployment**: Once tested, deploy the integrated system for use while cruising.
- **Maintenance**: Regularly update software and monitor performance to ensure smooth operation.

This integration allows for efficient research in remote areas by leveraging local AI processing and satellite-based communication, enhancing productivity during cruises or voyages.



_ •

Ľ		ſ
	🕑 Search images	+
	□ Search videos	+

